
User Manual

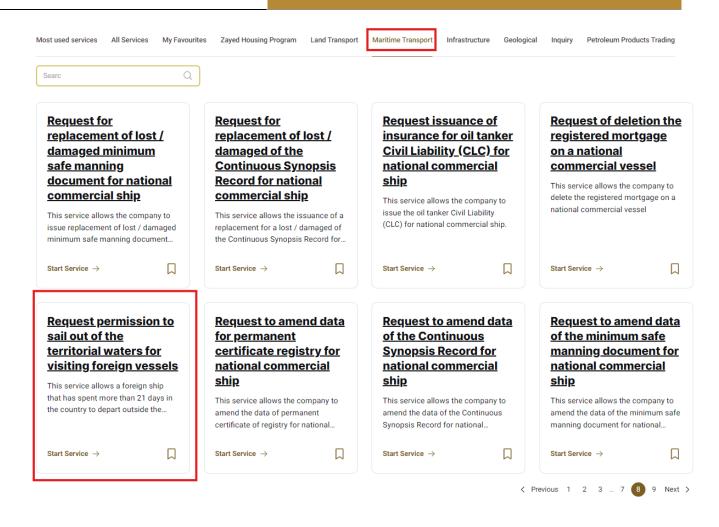
Request permission to sail out of the territorial waters for visiting foreign vessels

V 1.1

2025

- 1. Open MOEI website: https://www.moei.gov.ae
- 2. From the home page, go to "Services", choose the category "Maritime Transportation" Then select the Sub category "Commercial vessel services". Then select "Request permission to sail out of the territorial waters for visiting foreign vessels"
- 3. you can view the service Info by clicking on "Srevice Name" or start the service immediately by clicking on "Start Service"

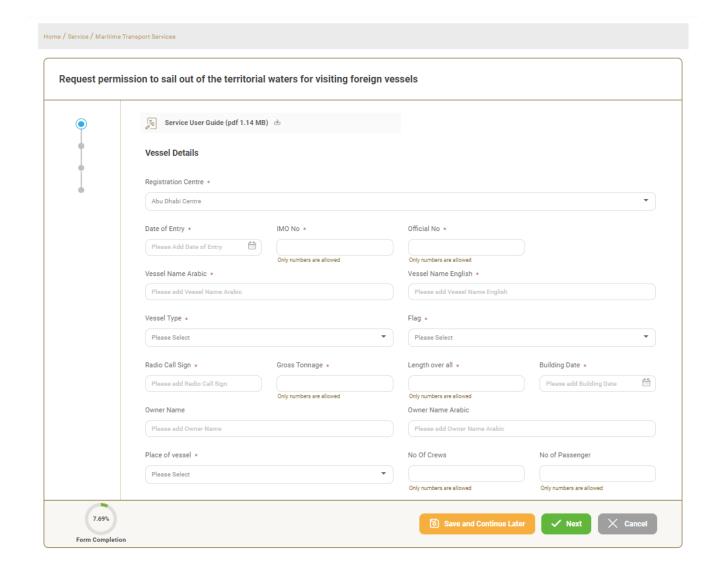


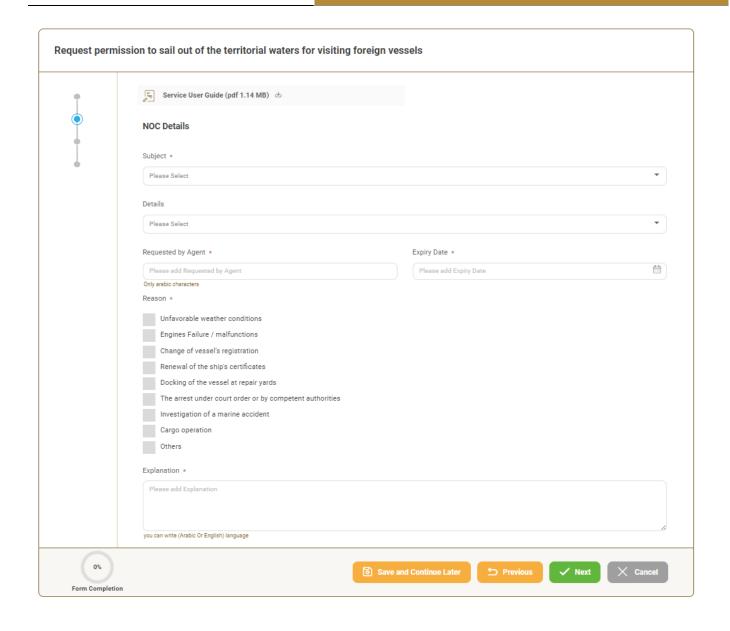


4. Then it will redirect you to the Login page, you can login by using UAE PASS.

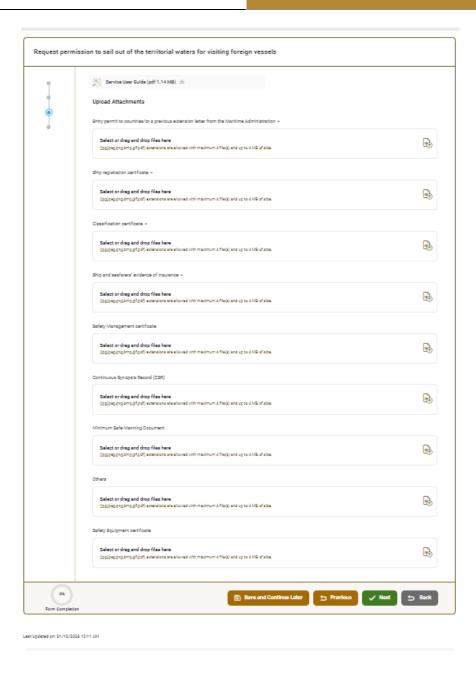


5. Fill the application Information.

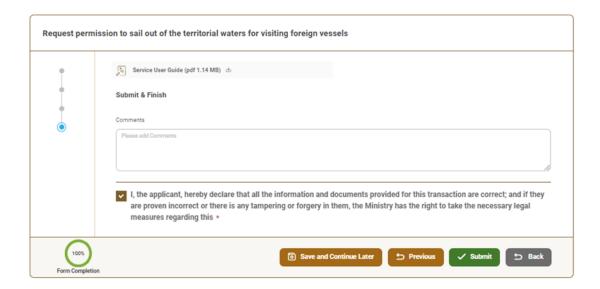





6. Upload the needed documents.



7. Submit the request by click on "Submit".



8. Fill the satisfaction survey about the eService, when the following pop-up shows up:





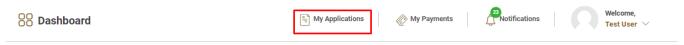


Customer Pulse Survey

Based on your experience in getting the service. To what extent do you agree on the following statements? Ease of using UAE Pass Service information was clear and accurate I was able to access the service through the website easily The service application procedures were easy Payment options were easy and error-free I was able to track my service status and get updates The time to complete the service was as per my expectations There were no obstacles or technical issues while using the Availability of Online Support I was proactively notified or reminded to apply for the service My documents & Information were available and there was no need to upload them again Previous



- 9. After the application is approved by the ministry, you will receive the Certificate automatically via email. However, you can also view and download the certificate from the end user dashboard through Request Status boxes Or My Application:
 - 1. Click on the "My Application" as shown in the image below



for searching/filtering the requests based on Reference Number/Request
Date/Service Name/Request Status:

